CSE 421/521 - Operating Systems Fall 2013

LECTURE - XIX

FILE SYSTEMS

Tevfik Koşar

University at Buffalo November 7th, 2013

File Systems

- An interface between users and files
- Provides organized and efficient access to data on secondary storage:
 - 1. Organizing data into files and directories and supporting primitives to manipulate them (create, delete, read, write etc)
 - 2. Improve I/O efficiency between disk and memory (perform I/O in units of blocks rather than bytes)
 - 3. Ensure confidentiality and integrity of data
 - Contains file structure via a File Control Block (FCB)
 - Ownership, permissions, location...

A Typical File Control Block

file permissions

file dates (create, access, write)

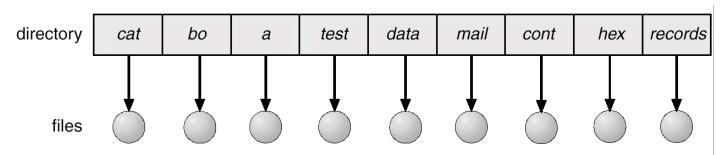
file owner, group, ACL

file size

file data blocks or pointers to file data blocks

- Directories are special files that keep track of other files
 - the collection of files is systematically organized
 - ✓ first, disks are split into partitions that create logical volumes (can be thought of as "virtual disks")
 - ✓ second, each partition contains information about the files within it.
 - this information is kept in entries in a device directory (or volume table of contents)
 - the directory is a symbol table that translates file names into their entries in the directory
 - it has a logical structure
 - it has an implementation structure (linked list, table, etc.)

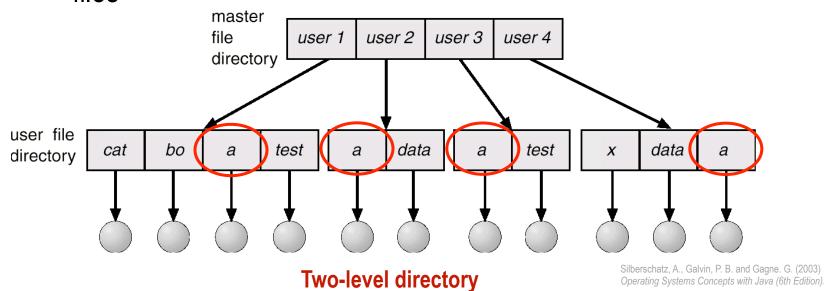
- Single-level directory structure
 - ✓ simplest form of logical organization: one global or root directory containing all the files
 - ✓ problems
 - global namespace: unpractical in multiuser systems
 - no systematic organization, no groups or logical categories of files that belong together



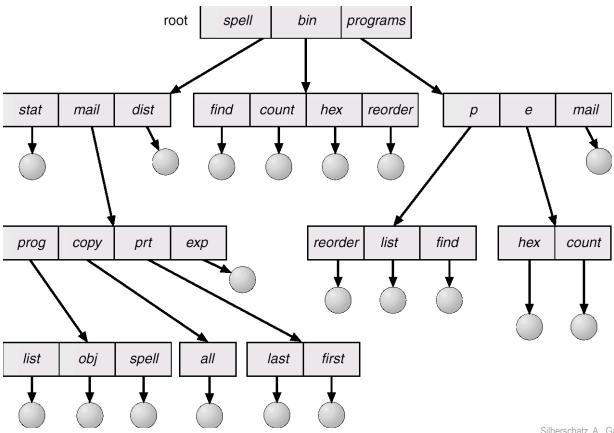
Single-level directory

Silberschatz, A., Galvin, P. B. and Gagne. G. (2003) Operating Systems Concepts with Java (6th Edition)

- Two-level directory structure
 - ✓ in multiuser systems, the next step is to give each user their own private directory
 - ✓ avoids filename confusion
 - however, still no grouping: not satisfactory for users with many files



Tree-structured directory structure

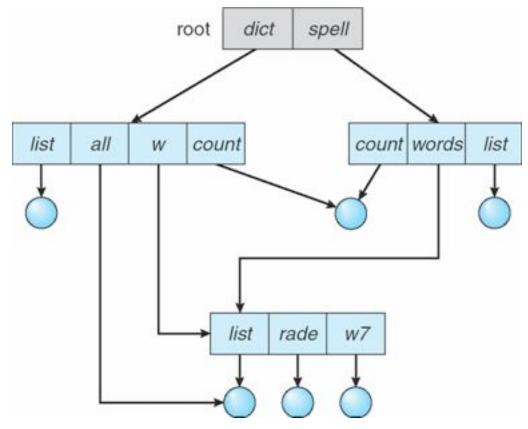


Tree-structured directory

Silberschatz, A., Galvin, P. B. and Gagne. G. (2003) Operating Systems Concepts with Java (6th Edition).

- Tree-structured directory structure
 - natural extension of the two-level scheme
 - provides a general hierarchy, in which files can be grouped in natural ways
 - ✓ good match with human cognitive organization: tendency to categorize objects in embedded sets and subsets
 - navigation through the tree relies on pathnames
 - absolute pathnames start from the root, example: /jsmith/ academic/teaching/cs446/assignment4/grades
 - relative pathnames start at from a current working directory, example: assignment4/grades
 - the current and parent directory are referred to as . and ...

A-cyclic Graph directory structure



- pros?
- cons?

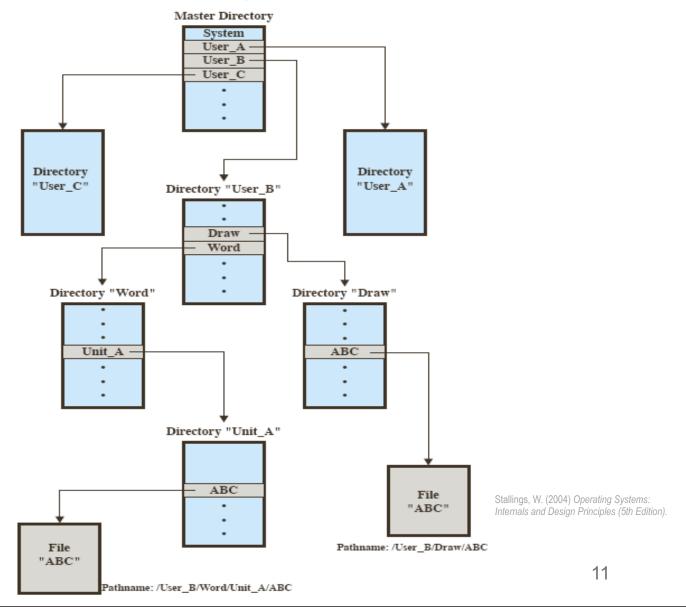
A-cyclic graph structured directory

Silberschatz, A., Galvin, P. B. and Gagne. G. (2003) Operating Systems Concepts with Java (6th Edition).

Directory Implementation

- Linear list of file names with pointer to the data blocks.
 - simple to program
 - time-consuming to execute
- Hash Table linear list with hash data structure.
 - decreases directory search time
 - collisions situations where two file names hash to the same location
 - fixed size

Directory Implementation



UNIX Directories

- Directory is a special file that contains list of names of files and their inode numbers
- to see contents of a directory:

```
$1s -1ia .

9535554 .

9535489 ..

9535574 .bash_history

9535555 bin

9535584 .emacs.d

9535560 grading

9535803 hw1

9535571 test

9535801 .viminfo
```

Directories - System View

- user view vs system view of directory tree
 - representation with "dirlists (directory files)"
- The real meaning of "A file is in a directory"
 - directory has a link to the inode of the file
- The real meaning of "A directory contains a subdirectory"
 - directory has a link to the inode of the subdirectory
- The real meaning of "A directory has a parent directory"
 - ".." entry of the directory has a link to the inode of the parent directory

Example inode listing

```
$ ls -iaR demodir:
```

865. 193.. 277 a 520 c 491 y

demodir/a:

277. 865.. 402 x

demodir/c:

520 . 865 .. 651 d1 247 d2

demodir/c/d1:

651. 520...

demodir/c/d2:

247. 520.. 680 z

Please show the system representation (system view) of this directory tree.

Link Counts

- The kernel records the number of links to any file/ directory.
- The *link count* is stored in the inode.
- The *link count* is a member of *struct stat* returned by the *stat* system call.

Change Links

What will be the resulting changes in directory tree?

```
$ cp demodir/a/x demodir/c/xcopy
```

- \$ ln demodir/a/x demodir/c/d1/xlink
- \$ mv demodir/y demodir/a/y

Implementing "pwd"

```
1. "." is 247 chdir ..
```

2. 247 is called "d2""." is 520chdir ..

3. 520 is called "c""." is 865chdir ..

4. 865 is called "demodir"

"." is 193

chdir ..

Allocation Methods

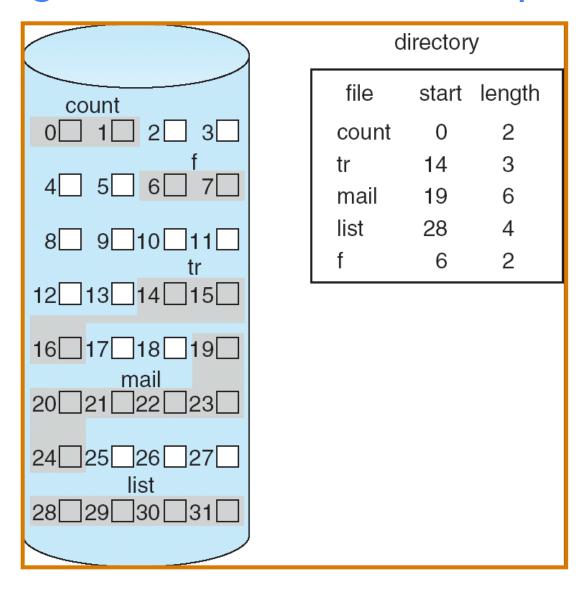
 An allocation method refers to how disk blocks are allocated for files:

- Contiguous allocation
- Linked allocation
- Indexed allocation

Contiguous Allocation

- Each file occupies a set of contiguous blocks on the disk
- + Simple only starting location (block #) and length (number of blocks) are required
- Wasteful of space (dynamic storage-allocation problem fragmentation)
- Files cannot grow

Contiguous Allocation of Disk Space

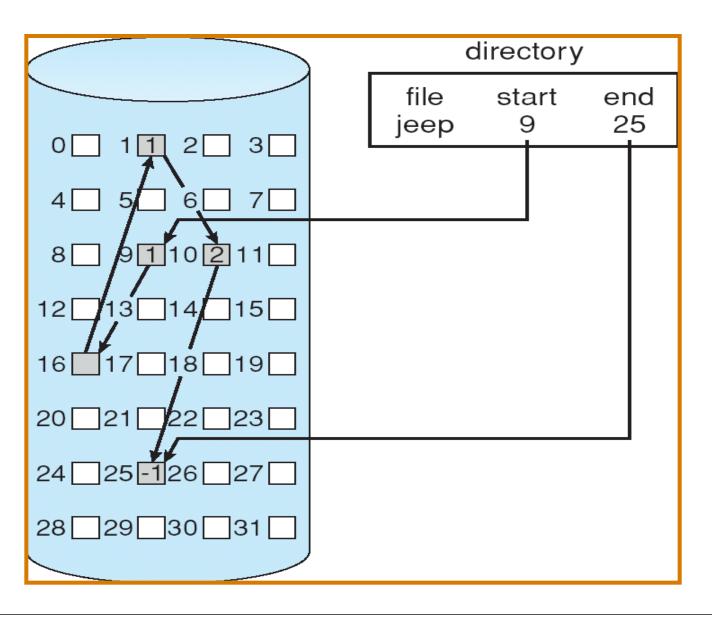


Linked Allocation

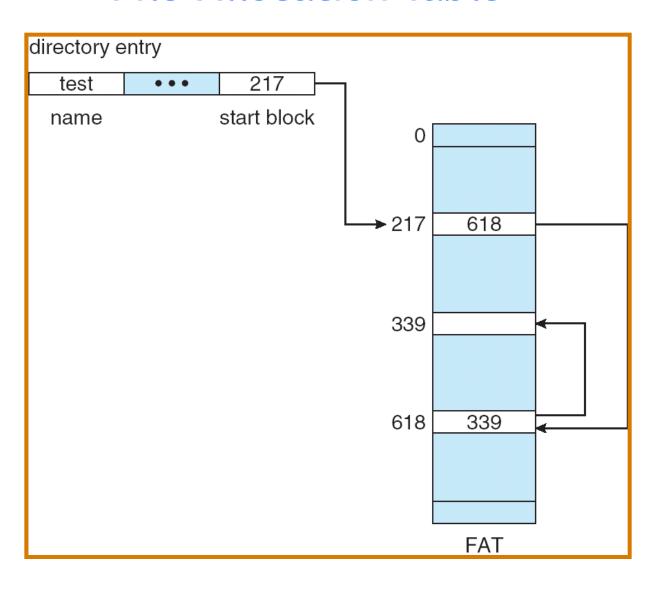
• Each file is a linked list of disk blocks: blocks may be scattered anywhere on the disk.

- + Simple need only starting address
- + Free-space management system no waste of space
- + Defragmentation not necessary
- No random access
- Extra space required for pointers
- Reliability: what if a pointer gets corrupted?

Linked Allocation

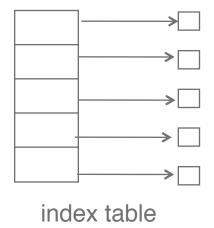


File-Allocation Table



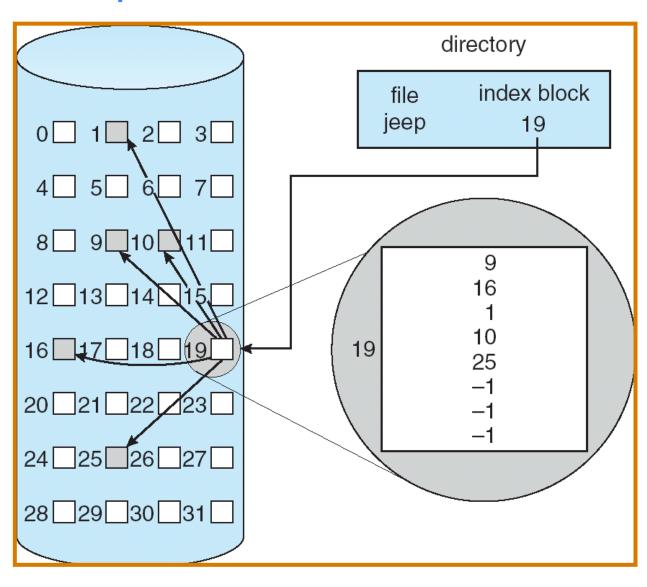
Indexed Allocation

- Brings all pointers together into the index block, to allow random access to file blocks.
- Logical view.



- + Supports direct access
- + Prevents external fragmentation
- High pointer overhead --> wasted space

Example of Indexed Allocation



Free Space Management

- Disk space limited
- Need to re-use the space from deleted files
- To keep track of free disk space, the system maintains a free-space list
 - Records all free disk blocks
- Implemented using
 - Bit vectors
 - Linked lists

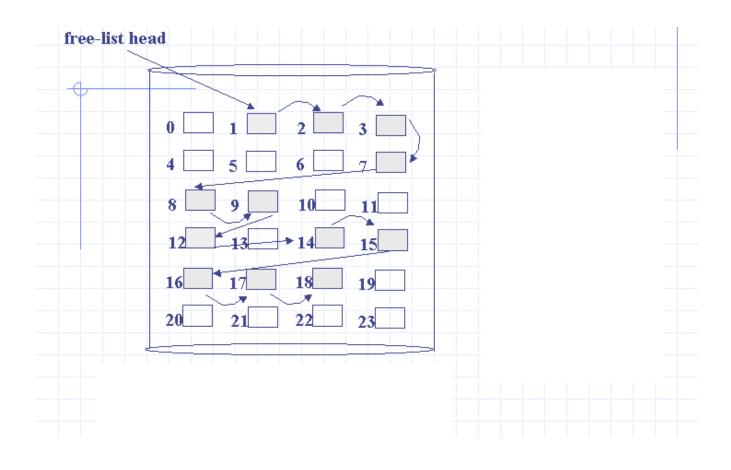
- Bit vector (*n* blocks)
 - Each block is represented by 1 bit
 - 1: free, 0: allocated



$$bit[i] = \begin{cases} 1 \Rightarrow block[i] \text{ free} \\ 0 \Rightarrow block[i] \text{ occupied} \end{cases}$$

e.g. 0000111110001000100010000

• Linked List Approach

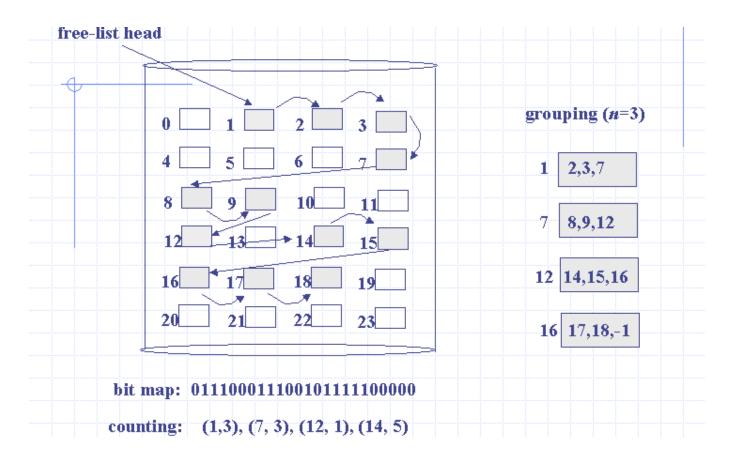


- Bit map requires extra space
 - Example:

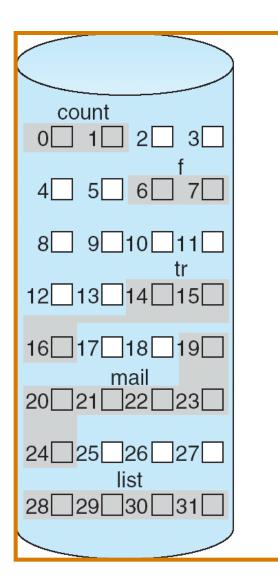
```
block size = 2^{12} bytes
disk size = 2^{30} bytes (1 gigabyte)
n = 2^{30}/2^{12} = 2^{18} bits (or 32K bytes)
```

- Easy to get contiguous files
- Linked list (free list)
 - Cannot get contiguous space easily
 - requires substantial I/O
- Grouping
 - Modification of free-list
 - Store addresses of n free blocks in the first free block
- Counting
 - Rather than keeping list of n free addresses:
 - Keep the address of the first free block
 - And the number n of free contiguous blocks that follow it

Linked List




Exercise



file start length count 0 2 tr 14 3 mail 19 6 list 28 4 f 6 2

directory

Linked List



Acknowledgements

- "Operating Systems Concepts" book and supplementary material by A. Silberschatz, P. Galvin and G. Gagne
- "Operating Systems: Internals and Design Principles" book and supplementary material by W. Stallings
- "Modern Operating Systems" book and supplementary material by A. Tanenbaum
- R. Doursat and M. Yuksel from UNR